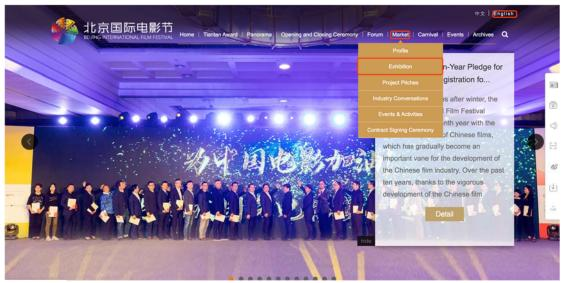
# **Operation Manual for Beijing Film Market Service System (Exhibitor)**

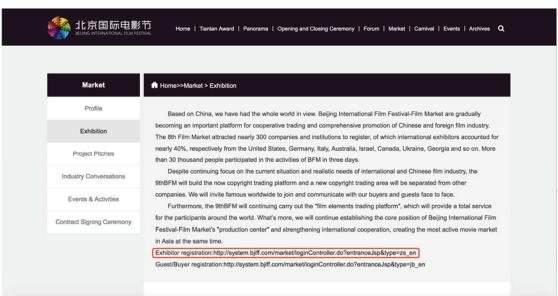
### 1 Registration Entry

Step 1: Log in to our official websitehttp://www.bjiff.com/.

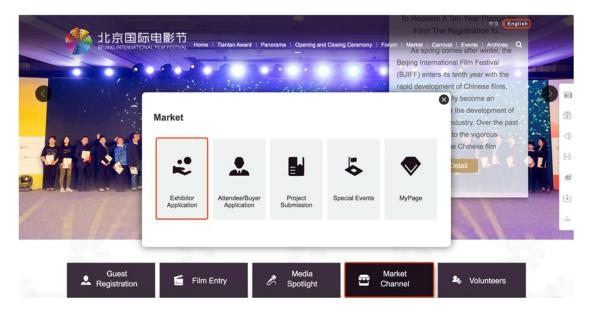
While you're there, click on English in the upper right corner for version switchover. There are two ways for Exhibitor registration login as below:

Way 1: Click on "Exhibition" under the "Market" navigation bar to enter the details page. Then, click on the Exhibitor registration link as shown below:



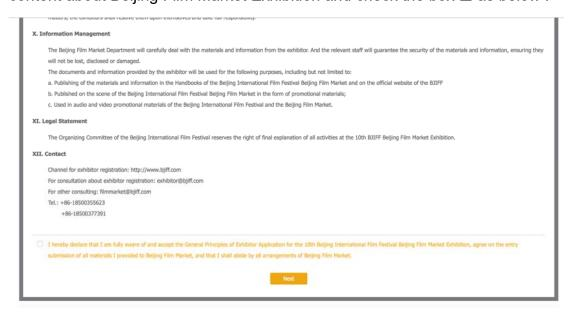


Way 2: Click on "Market" shown in the special section to open the secondary-level directory and select "Exhibitor Application" as below:



### 2 ExhibitorRegistration

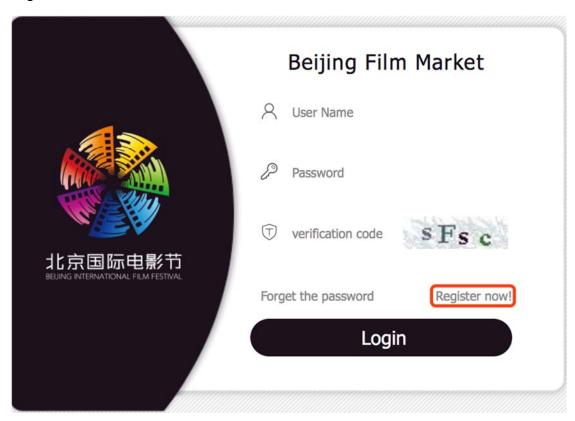
Step 1: On the page of General Principles of Exhibitor Application for the 10th Beijing International Film Festival Beijing Film Market Exhibition, read the content about Beijing Film Market Exhibition and check the box ☑ as below :



Step 2: Click on "Next" to enter the login page of Exhibitor registration as below:

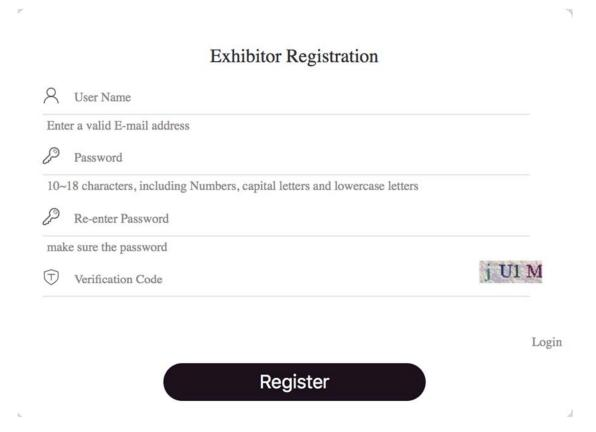


Step 3: On the login page, click on "Register now!" for exhibitor registration as below:



Step 4: Complete the registration information. After your information is

successfully validated, click on "Register". Now, you will be prompted for "User registration successful" and return to the login page as below:



## 3 Exhibitor Registration

Any exhibitor who has registered current or previous editions of Beijing Film Market can use registered user name, password and verification code for login as below:




In case of successful login, you will be directed to the Beijing Film Market service system where you can refer to "System-Applicants" for subsequent operations, and the details are shown as below:

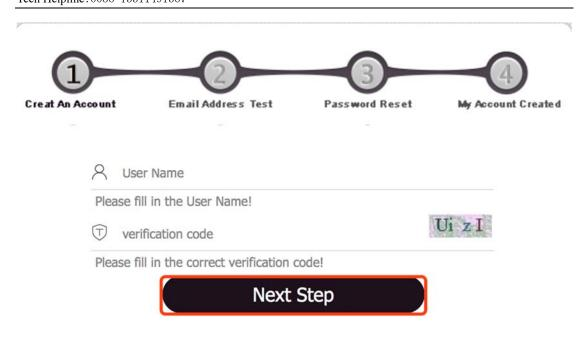


## 4 Forget Password


If you forget the password, please click on "Forget the password" to retrieve password simply by following the instructions as below:



Step 1: Fill in your user name and verification code. After the information is successfully validated, click on "Next Step" as below:



Step 2: Click on "To verify" as below:



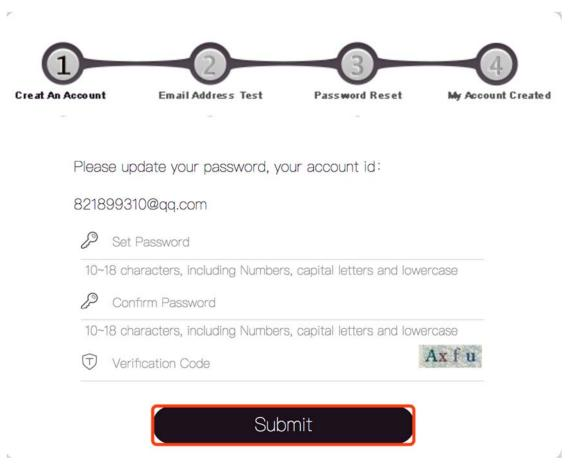
BJIFF has sent you an email to update your password, please go to check your registered email in 24 hours.

To verify

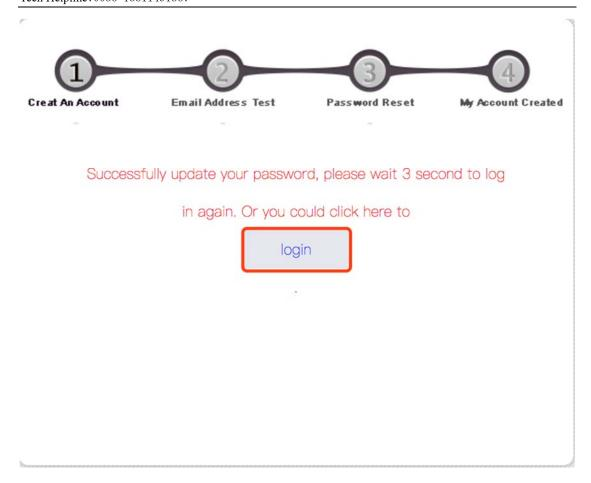
Log in to your mailbox with account and password to find the "Forget password prompts" mail, and click on the link attached to the mail as below:



Step 3: Fill in your password. After the information is successfully validated, click on "Submit" as below:



Step 4: Once the password is reset successfully, you can log in to the system with your user name and new password as below:



## 5 MyPage

After the registration channel is closed, you can log in to the Exhibitor page from MyPage in the system as below:

